

table of contents

From Our Leadersnip	3
Cal, Sr.'s Legacy	4
Our Reach & Impact	5
STEM Centers	6
Youth Development Parks	8
Badges for Baseball	10
Program Evaluation	11
Summer Camp	12
Enhancement Programs	13
Volunteerism	14
Communities Served	15
Corporate Sponsors	16
Events	17
Board of Directors	20
Financials	21
Donors	26
How to Help	28



from our leadership FROM OUR LEADERSHIP

We extend our deepest gratitude to all our valued partners and generous supporters whose unwavering commitment has empowered us to deliver innovative, transformational programs. Since our inception in 2001, we've been dedicated to uplifting at-risk youth, and together, we've reached over 13,000,000 vulnerable youth in underserved communities in all 50 states.

The steadfast dedication of our Board of Directors, donors, program partners, and staff has been instrumental in our success. In 2023, their collective efforts enabled us to make a profound statement, impacting over 1.4 million children with the collaboration of 824 youth partners and law enforcement agencies spanning 43 states, Washington, D.C., and the U.S. Virgin Islands.

From our wonderful programming to building parks, and recently installing STEM Centers where the need is greatest, we are so proud to share with you our 2023 annual report. We invite you to share in the inspiration of these remarkable achievements and pledge to continue in our mission to effect positive change in the lives of at-risk youth. Together, let's continue our journey of transforming communities across the nation.

Steve Salem


President & CEO




cal, sr.'s legacy CAL SR.'S LEGACY

Pounded to honor the legacy and life of Cal Ripken, Sr., a longtime coach and mentor, the Cal Ripken, Sr. Foundation prepares at-risk youth for life's challenges by teaching them critical social emotional learning skills such as teamwork, communication, work ethic, and respect. Our character-building, educational, and healthy lifestyle programs give youth the tools they need to succeed in life and thrive within their communities.

Since 2001, the Ripken Foundation has seen steady growth and added programs, including building Youth Development Parks and installing STEM Centers, writing curricula, and creating initiatives that fortify our mission and ability to mentor young people in distressed communities across the country.





WHAT YOU DO TODAY IS PRACTICE FOR HOW YOU WILL LIVE TOMORROW.

CAL RIPKEN, SR.



our reach & impact

1.4 million kids were impacted in 43 states, Washington, D.C., and the U.S. Virgin Islands.

118 Youth
Development Parks
in 27 states &
Washington, D.C.

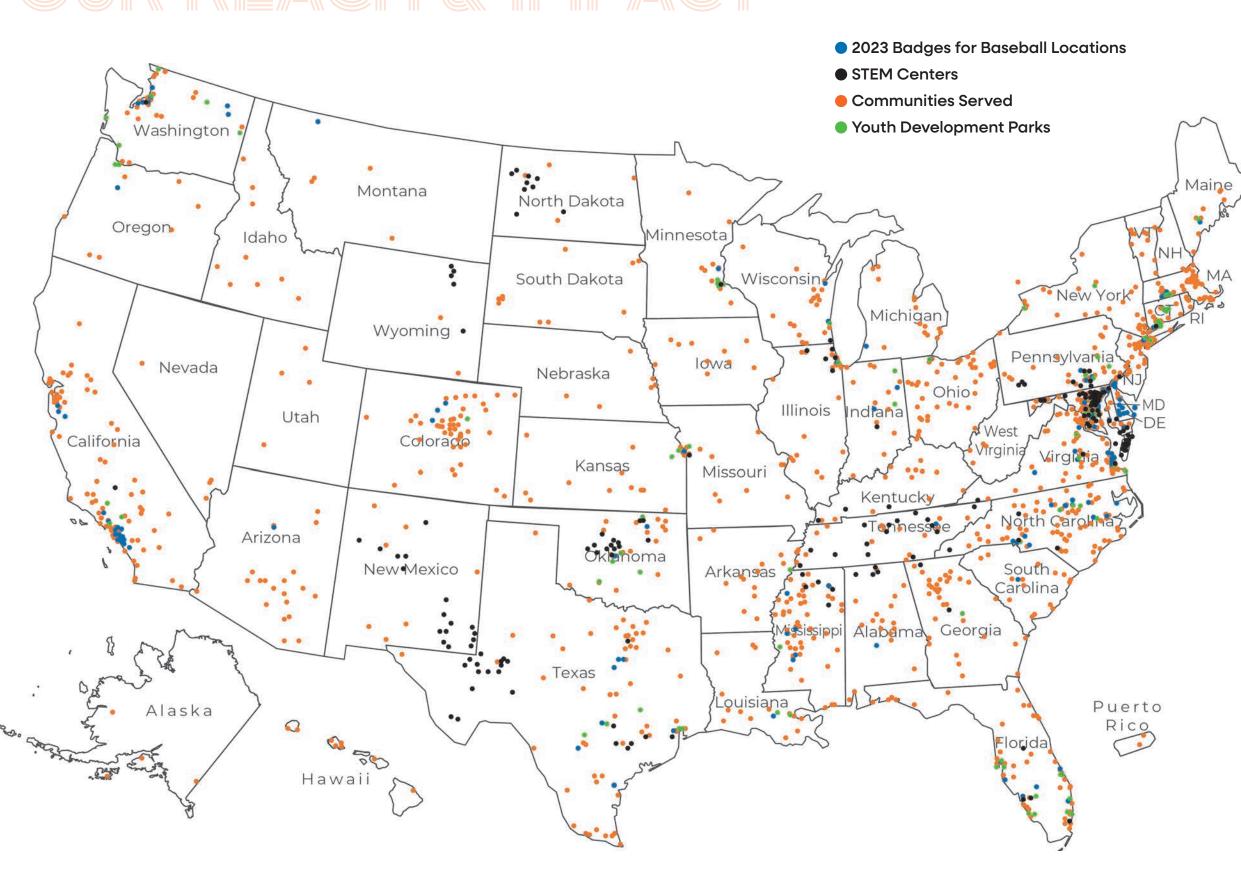
433 STEM Centers in 22 states and Washington, D.C.

824 youth partners and law enforcement agencies engaged in 331 cities and towns.

25,869 coaches, mentors, law enforcement, and volunteers working to share Ripken Foundation programs.

363,468 hours of mentoring.

495,252 youth impacted by Ripken Foundation's Online Resource Portal.



Note: This map shows the Ripken Foundation's overall impact and reach in the United States since 2001.



Over 178,000 youth impacted 433 fully operational STEM Centers in 22 states and Washington, D.C.

3,475 teachers/mentors trained to implement STEM programs

Viving underserved kids access to STEM (Science, Technology, Engineering, and Math) learning is a priority of the Cal Ripken, Sr. Foundation. By 2023 we completed 433 fully operational, turnkey STEM programs in Alabama, California, Connecticut, Florida, Georgia, Indiana, Kentucky, Maryland, Minnesota, Mississippi, Missouri, North Carolina, North Dakota, New Mexico, Oklahoma, Pennsylvania, Tennessee, Texas, Virginia, Washington, Wisconsin, and Wyoming, as well as in 121 school districts across the country, thanks to our corporate sponsors. Our STEM program is turn-key and can be easily implemented

in any community and requires no set space, which gives underserved kids in disadvantaged neighborhoods the opportunity to participate in STEM activities. Engaging kids at the elementary and middle school levels will encourage them to start thinking about educational attainment and their future career paths in STEM.

Each Ripken Foundation STEM Center is equipped with computers, educational STEM products, and the Ripken Foundation STEM Curriculum Guidebook featuring age-appropriate lessons, as well as printers, furniture,

and technical support. The Ripken Foundation STEM team of educators train mentors and teachers to deliver a comprehensive STEM program. Each program site is invited to participate in our annual Student STEM Challenge competition that uses real-world problem prompts to encourage students to apply STEM skills and knowledge to develop innovative solutions. Teams from our STEM Centers across the country present their solutions to a panel of judges and winners are selected.

Ripken Foundation STEM Center Locations

	r
Aberdeen, $MD(2)$	
Accomack, VA	
Albuquerque NM	
Andrews, TX (3)	
Annapolis, MD	
Ardmore, AL	
Arlington, VA	
Artesia, NM (9)	
Athens, AL	
Austin, TX	
Bakersfield, CA	
Baltimore, MD (22)	
Bartlesville, OK	
Bel Air, MD	
Belen, NM	
Bluff City, TN	
Bressler, PA	
Bridgeport, CT (2)	
Bristol, VA	
Byhalia, MS	
Cadiz, KY	
Calumet, OK	
Cambridge, MD	
Cape Charles, VA	
Carlisle, PA (6)	
Carlsbad, NM (10)	
Charlotte, NC (6)	
Chattanooga, TN	
Chester, VA	

Clairton, PA Columbia, MD Cookeville, TN Covington, TN Crane, TX Cuero, TX (3) Dallas, TX (3) Dalton, GA Denton, MD Dewey, OK Dickinson, ND (6) Douglas, WY Duquense, PA Eastville, VA Edgewood, MD Eldersburg, MD Elkton, MD El Reno, OK (3) El Rito, NM Eunice, NM (2) Everett, WA Exmore, VA Fairview, TN Finksburg, MD Forest Park, OK Forsyth, GA Franklin, KY Frederick, MD (4) Gallup, NM Germantown, MD

Grandfalls, TX Grandview, MO Greensboro, NC Greenwood, TX Hampstead, MD (3) Hanover, PA Harrisburg, PA Havre de Grace, MD Hickman, KY Hobbs, NM (14) Holly Springs, MS Hope, NM Houston, TX Hunstville, AL (2) Immokalee, FL Indianapolis, IN (3) Iraan, TX Jackson, TN Jal, NM (2) Kenedy, TX Kenosha, WI Kermit, TX Kingfisher, OK Knoxville, TN Leesburg, FL (3) Lincoln, ND Los Lunas, NM

Loving, NM

Lovington, NM (5)

Lumberton, NC

Madison, TN Manchester, MD Mandaree, ND* Mappsville, VA Melfa, VA Memphis, TN (2) Miami, FL (3) Middle River, MD Midland, TX (23) Midwest City, OK Minneapolis, MN Monahans, TX (3) Mt. Airy, MD Naples, FL Nashville, TN (3) New Town, ND Newport News, VA Norman, OK North Beach, MD Oak Hall, VA Odessa, TX (32) Oklahoma City, OK (49) Oneida, TN Onley, VA Parksley, VA Parshall, ND* Pecos, TX (2) Philadelphia, PA Pittsburgh, PA

Potts Camp, MS

Rio Rancho, NM Rocky Top, TN Roseglen, ND* Roswell, NM (15) Salisbury, MD (2) Severn, MD Sheffield, AL Shelbyville, TN Spencer, OK (2) Springfield, TN Stanton, TX Starkville, MS Sweetwater, TN Sykesville, MD Taneytown, MD (2) Tulsa, OK (48) Tupelo, MS Union Bridge, MD Washington, D.C. Watford City, ND (2) Weatherford, OK Werner, ND* Westminster, MD (8) Williston, ND (4) York, PA Yorktown, TX

Corporate STEM Partners

























































* Part of the Fort Berthold Reservation

CAL RIPKEN, SR. FOUNDATION 2023 ANNUAL REPORT

Chincoteague, VA (2)



Clockwise (L to R): Tim Regan at a Whiting-Turner STEM Center opening; Edgewater Federal Solutions STEM Center; Monique Wallace, Harold Himmelman, Colleen Friend, Brooke Butler Wagner, Cal Ripken, Jr., and Carrie LeBow; Calvin Butler at an Exelon STEM Center; Devon and Flogistix STEM Center; Whiting-Turner STEM Center; Cal Ripken, Jr. and Greg Kahlert cut a ribbon.

STEM CENTER PROGRAM EVALUATION

valuating our STEM outcomes is very important to the success of the Cal Ripken, Sr. Foundation's STEM program. Since 2022, we have partnered with Partnerships in Education and Resilience (PEAR) to lead and conduct a five-year

evaluation study of the Cal Ripken, Sr. Foundation STEM Initiative using a diverse sampling of students participating at multiple STEM Center program sites across the country over a five-year period (2023-2027). PEAR has contributed to evidence-based innovations in social-emotional development (SED) and STEM in educational settings for the past 20 years and is an affiliate of the PEAR Institute at McLean Hospital and Harvard Medical School.

In 2023 and 2024, PEAR gathered program data from 2,503 fourth through eighth graders at 32 different schools using a Ripken Foundation STEM Center in New Mexico and Texas. The data highlights significant positive trends in key areas, including:

- 61% increase in STEM Engagement:
- 50% increase in STEM Enjoyment
- 49% increase in Critical Thinking Skills
- 48% increase in STEM Career Interest
- 46% increase in Perseverance

Additionally, girls who completed the survey demonstrated notably greater improvements than boys across all categories, with top gains in:

- 66% increase in STEM Engagement
- 55% increase in STEM Enjoyment
- 53% increase in STEM Career Knowledge
- 53% increase in Critical Thinking Skills

Overall, the data reveals impressive advancements in the STEM identity of students across the board. The substantial gains in 21st Century and STEM skills, particularly for girls, underscore the program's success in addressing gender disparities in STEM. These positive results validate the effectiveness of the Cal Ripken, Sr. Foundation STEM program.







CAL RIPKEN SK.











As an important part of our STEM program, our annual Student STEM Challenge provides kids with an opportunity to participate in a national competition that uses real-world problem prompts to encourage students to apply their STEM skills and knowledge to develop innovative solutions. For the 2022-23 Challenge, participants were tasked to create a prototype tool that will help you develop and follow a budget.

The top two finalists included:

- 1st Place: Young Women's Academy of Midland, TX
- 2nd Place: Tulsa Dream Center of Tulsa, OK

We would like to thank our 2022-23 Student STEM Challenge Sponsors: Devon Energy and XTO Energy and our panel of judges: Joe Carrier, Melanie O'Brien, Carl Truscott, Courtney Wardlaw, and Joe Wempe.

STEM SUMMIT



In June, we hosted the first Cal Ripken, Sr. Foundation STEM Summit at Odessa College in Texas in partnership with the Permian Strategic Partnership (PSP). This event brought together experts, industry leaders, and educators to promote collaboration, innovation, and educational opportunities in the Permian Basin. Over 60 educators participated in workshops for professional development led by STEM industry experts who shared effective methods for engaging students with their STEM Center products, various STEM disciplines, and emerging technologies. These workshops emphasized the importance of diversity and inclusion in STEM fields and facilitated networking and partnership opportunities. The Summit also featured keynote speakers and panel discussions aimed to inspire the next generation of STEM professionals, strengthen the region's workforce, and foster economic growth through technological advancements and educational initiatives. Thank you to PSP for joining us in hosting this amazing event and to Odessa College for donating their facilities.



youth development parks WOUTH DEVELOPMENT PARKS

(Top to Bottom): Banner Field at Latrobe Park in Baltimore, MD; Vernon Adaptive Field in Vernon, CT; Archie Allen Field Adaptive Youth Development Parkin Springfield, MA.

New Parks in 2023

Brooklyn Park, MD Brooklyn Park - 2 fields Jacksonville, FL Group1001 Field at Clanzel T. Brown Park Kalamazoo, MI

Commerce City, CO

Duncan, OK

Durham, NC

Everett, WA

Fontana, CA

Naples, FL

Fort Wayne, IN

Derek Jeter Baseball & Softball Field - 2 fields

Vernon, CT Vernon Miracle Field*

Duncan High School Field (2017)

Miracle League Field of Durham (2022)

Fontana Universally Accessible Field* (2019)

Pat Bowlen Field (2017)

Gaffney Field (2014)

Aberdeen, MD	Cal, Sr.'s Yard (2011)
Aberdeen, MD	Vi Ripken Field at Ollie's Bargain Outlet Park (2014)
Annapolis, MD	Ollie's Bargain Outlet Field (2014)
Austin, TX	Don Ross Nabb Productions Field at the Home Club on the Sheth Family Campus (2019)
Austin, TX	San Juan Diego High School (2020)
Bakersfield, CA	Kevin Harvick Foundation Park (2016)
Baltimore, MD	Archbishop Curley High School Field (2016)
Baltimore, MD	Babe Ruth Field (2016)
Baltimore, MD	Banner Field at Latrobe Park (2014)
Baltimore, MD	BGE Field presented by Kelly Benefits at Reedbird Park Youth Development Park (2021)
Baltimore, MD	Eddie Murray Field at BGE Park (2017)
Baltimore, MD	Brooks Robinson Field at Group 1001 Park (2019)
Baltimore, MD	Calvert Hall High School (2018)
Baltimore, MD	Charles E. Silberstein Stadium at Kennedy Kreiger* (2014)
Baltimore, MD	CSX Field at Baybrook Park (2018)
Baltimore, MD	Ravens Field/Kelly Field (2013)
Baltimore, MD	Maryland School for the Blind* (2015)
Baltimore, MD	Memorial Field at the Y (2010)
Baltimore, MD	Patterson Park Youth Sports Center

Powered by Under Armour (2012)

Kimrey Family Foundation Youth Development Field (2017)

Blackham School* - 3 Fields (2015)

John F. Kennedy Stadium (2015)

Kevin Harvick Field at Group 1001 Park

Rehab Hospital* (2021)

The Blaine Pavilion (2016)

Columbus School (2015)

Marin School Field (2015)

Freedom Field (2015)

Read-Dunning Park (2019)

NAPA Auto Parts Field (2012)

Puglio Park – 2 Fields (2015)

Miracle Stadium at the Children's Center

World Baseball Academy Field (2019) Fredericksburg, VA Sunshine Ballpark* – 2 Fields (2012) Greensboro, NC Kevin Harvick Foundation Park (2015) Greenville, NC Sarah Vaughn Field of Dreams* (2013) Gonzales, LA Team of Dreams Adaptive Field* (2020) Harrisburg, PA Mark & Betty Butler Field at Ollie's Bargain Outlet Park (2013) Hartford, CT Annie Fisher School (2014) Hartford, CT Hyland Park (2014) Hartford, CT Quirk West Field (2014) Hartford, CT Quirk West Field (2014) Houston, TX Harriet & Joe Foster Field* (2015) Houston, TX SpringSpirit Youth Sports & Education Complex (2012) Hutto, TX KCCO Ability Field* (2014) Immokalee, FL Patty & Jay Baker Field at Group 1001 Park Independence, MO Daniel's Field* (2014) Kansas City, KS George & Doris Haley Field (2015) Kelso, WA Rister Stadium (2019) Landover, MD Robert A. Callaway, Sr. Field at Group 1001 Park (2022) Roberto Clemente Field at Ollie's Park (2018) Lancaster, PA Los Angeles, CA Universally Accessible Dodgers Dreamfield at Baldwin Hills Recreation Center* (2015) Macon, GA Vernon Sinclair Field (2020) Miami, FL Charles Hadley Field (2017) Miami, FL Jose Marti Park (2017) Milwaukee, WI Journey House Felix Mantilla Little League Fields at Baran Park – 3 fields (2020) Minneapolis, MN Eddie Phillips Field - Fairview Park (2013) Minneapolis, MN North Commons Field (2013) Minneapolis, MN Rod Carew All-Star Field (2014) Minneapolis, MN Sid Hartman All-Star Field (2014) Muncie, IN Gainbridge Field at McCulloch Park (2022) Baker Field (2012) Naples, FL

YMCA Adaptive Field* (2016)

Nespelem, WA Nspílm Field on Colville Indian Reservation TowneBank Athletic Park (2014) Newport News, VA Northampton Co., PA Easton Rotary Field* (2012) Oklahoma City, OK Southeast High School - 2 Fields (2018) Olathe, KS Miracle League of Olathe Field* (2014) Group 1001 Field (2022) Palm Beach, FL Portland, OR Duniway Park (2017) Portland, OR Lentz Park (2017) Queens, NY Hinton Park (2013) Raleigh, NC Fred Smith Company Field* (2014) Richmond, VA Richard J. November Field (2011) Robbinsdale, MN Twins All-Star Field (2014) Harvey E. Najim Field (2018) San Antonio, TX Seminole, OK Brian Crawford Memorial Sports Complex* (4) Fields and (1) Adaptive Field (2021) South Bend, WA South Bend High School Field (2017) South Bronx, NY Patterson Playground (2017) Spokane, WA Zakheim Family Field at Mission Park* (2017)Springfield, MA Berte Stadium (2012) Springfield, MA Archie Allen Field* (2017) Springfield, MA Potter Field (2020) St. Petersburg, FL Violet's Field* (2018) Sulphur Springs (2016) Tampa, FL Tampa, FL Glazer Family Field at NFL Y.E.T. Center (2016)Toledo, OH Dan Roman Field at Rick and Nancy Corbett Athletic Complex, Sponsored by Group 1001 (2019) Sal Longo Field at T.R. Proctor Park (2019) Utica, NY Vero Beach, FL Jake Owen Field (2017) Jackie Robinson Training Complex (2022) Vero Beach, FL

Sports Force Park (2019)

Truesdell School (2021)

Mini Fenway Park (2014)

Tilden Rogers Park* (2015)

(2017)

Princess Anne Little League Field (2014)

Sidney Hutchinson Challenger Field*

Ryan Zimmerman Field (2015)

Vicksburg, MS

Walker, LA

Virginia Beach, VA

Washington, D.C.

Washington, D.C.

West Memphis, AR

Waterville, ME







*Adaptive Field

(2019)

Bartlesville, OK

Bethany, OK

Blaine, WA

Bridgeport, CT

Bridgeport, CT

Bridgeport, CT

Bridgeport, CT

Bridgeport, CT

Bridgeport, CT

Charlotte, NC

Chicago, IL

Chicago, IL

badges for baseball



2023 SNAPSHOT OF OUR MOST SUCCESSFUL PARTNERSHIPS

In Maryland, 5,092 kids participated in Ripken Foundation programs through 13 youth organizations, thanks to the support of multiple partnerships, including: Governor's Office of Crime Control & Prevention: The Kahlert Foundation: Office of **Juvenile Justice and Delinquency Prevention**; South Baltimore Gateway Partnership; University of Maryland Medical System; and Washington/ **Baltimore High Intensity Drug Trafficking Area** Task Force.

In North Carolina, 3,993 kids participated in Ripken Foundation programs through eight youth organizations, thanks to the support of Niagara Bottling, and the Office of Juvenile Justice and **Delinquency Prevention.**

Thanks to partnerships with **Group1001**, **Niagara** Bottling, and UnitedHealthcare, 9,012 kids benefited from Community Enhancement Projects in Florida; Illinois; Indiana; Maryland; Missouri; Ohio; Pennsylvania; North Carolina; Texas.

Ripken Summer Camp in Aberdeen was attended by over **200** kids thanks to the support of multiple partners including: Governor's Office of Crime Control & Prevention, Washington/Baltimore

Naples Children & Education Foundation, Office of Juvenile Justice and Delinquency Prevention, South Baltimore Gateway Partnership, Southwest, University of Maryland Medical System, and Under Armour.

In Louisiana and North Carolina, 398 kids participated in adaptive programming, thanks to the support of the Office of Juvenile Justice and **Delinquency Prevention.**

High Intensity Drug Trafficking Area Task Force,

ur signature program, Badges for Baseball, created Oin partnership with the U.S. Department of Justice, connects law enforcement officers with at-risk youth during the critical out-of-school hours when they are most likely to commit or become a victim of crime. Using sports as the hook, law enforcement officers throughout America interact with young people and give them the tools to make smart decisions and reach their potential. In 2023, Badges for Baseball program reached over **30,000** youth across **30** states and D.C. with the help of 1,162 mentors.

The cornerstone of our programming is the *Badges for* Baseball Coaches Manual youth development curriculum and character education flipbooks, Healthy Choices, Healthy Children. Endorsed by the Association for Middle Level Education, this curriculum helps mentors to teach at-risk youth to develop sound decision-making skills by discussing choices and their consequences. These easy-to read, handheld resources focus on:

- Adaptive Sports
- Nutrition
- Civics & Leadership Financial Literacy
- Resilience Rising Above Bullying
- Fitness

Each flipbook allows our mentors and coaches to incorporate fun and fresh ways to keep kids active and practicing a healthy lifestyle.

Partnerships with federal and state government organizations, combined with the support from private corporations, continue to help the Foundation impact kids year after year.

KEEPING KIDS SAFE

Keeping the kids in our programs safe is a top priority for the Ripken Foundation. Our National Child Protection Tool Kit is designed for youthserving organizations to keep children safe from those who seek to harm them. This first-of-itskind resource includes our Child Protection Policy, affordable background checks, child safety training videos, and resources, available to any organizations in America at no cost to all who register online at







www.ripkenfoundation.org/resource-portal. In 2023, 171 mentors completed our background checks and over 495,252 youth had access to Ripken Foundation youth development programs through the Resource Portal.



The three-year study by the University of Michigan Prevention Research Center concluded that Badges for Basesball is a valuable and effective platform for at-risk youth to learn critical life skills that help them to pursue and achieve their goals in life as well as build healthy, productive connections with law enforcement.

Since the inception of *Badges for Baseball*, the Ripken Foundation has worked closely with community-based organizations to not only implement our programs but evaluate the effectiveness of our efforts.

In 2018, the University of Michigan Prevention Research Center concluded a three-year research study of *Badges for Baseball* that officially categorized our program as evidence-based and helped us to better understand the effects of our program on youth developmental outcomes. Participants in the *Badges for Baseball* program are highly likely to develop in positive ways, according to these new research results. Using a longitudinal evaluation design, the research team assessed 24 developmental outcomes among *Badges for Baseball* participants at 14 sites across the U.S.

The key results of the University of Michigan study revealed that the *Badges for Baseball* participants showed significant improvement in the following measured outcomes: perceptions of substance use risk, reduction in aggressive behavior, school disciplinary actions, empathy skills, social competence, conflict resolution skills, peer support, academic competence, self-worth, personal values, community engagement, and leadership ability. The participants in the *Badges for Baseball* program also improved at a significantly faster rate than the other youth program participants in the following outcome measures: reports of personal values including personal commitments to be ethical, honest, hard-working, and responsible. In addition, the *Badges for Baseball* participants reported higher relationship skills, psychological well-being, personal values, and behaviors, as well as a decrease in risky behaviors.





74% of parents, 88% of teachers/mentors, and 91% of law enforcement officers saw participants become more comfortable interacting with law enforcement officers.

More than 70% of mentors indicated that participants were spending time with a more positive group of friends.

Over 75% of mentors noticed participants behaving more responsibly and better able to give good reasons for their actions.

More than 80% of mentors saw mentees working harder as a result of program participation.

summer camp SUMMER CAMP

Over the last 18 years, over **5,500** underserved youth have enjoyed attending the Ripken overnight Summer Camp. In 2023, we hosted Badges for Baseball program participants from 23 states and provided them with baseball equipment and apparel donated by corporate sponsors, including: **Governor's Office of Crime Control & Prevention**, **Washington/Baltimore High Intensity Drug Trafficking Area Task Force**, **Naples Children & Education Foundation**, **Office of Juvenile Justice and Delinquency Prevention**, **South Baltimore Gateway Partnership**, **University of Maryland Medical System**, and **Under Armour**. Transportation for all campers and chaperones was provided by **Southwest Airlines**, the official airline of the Cal Ripken, Sr. Foundation.

Through our collaboration with national law enforcement agencies, including the U.S. Marshals Service kids are able to experience a mobile command center, see a police helicopter landing, interact with K-9 dogs and officers, and experience other exciting demonstrations. During camp, kids get to live in cabins and meet other youth from across the country. They play baseball and softball, challenge themselves on a ropes course, climb a rock wall, fly across a zip line, and swim, while enjoying the pleasures of just being a kid. All activities and guest speakers reinforce important life lessons kids learn at their local *Badges for Baseball* programs, like the importance of teamwork, personal responsibility, and communication.















College Day Experience include: a tour of campus; interaction with student athletes; guest speakers

and special presentations; and opportunities for

HEALTHY LIFESTYLES

The Niagara Cares-funded Healthy Lifestyles program consists of easy-to-use fitness and nutrition activities for mentors to get kids moving and engaged while using a discussion-based curriculum to teach helpful dietary tips and cooking lessons that can be implemented in an afterschool or classroom setting.





I'M GREAT (Girls Respecting Each Other And Themselves)

Im GREAT is a year-round youth development and mentoring program for middle school-aged girls that the Ripken Foundation introduced in 2017. This leadership program is structured around six important concepts: teaching girls how to be real, reflective, respectful, responsible, resilient, and remarkable.



BADGES FOR BASEBALL INSTRUCTIONAL LEAGUES

The Ripken Foundation provides youth-serving organizations with the resources they need to run an effective program. We teamed up with the MLB Reviving Baseball in Inner Cities (RBI) program to create Ripken Foundation Instructional Baseball/Softball Leagues for our program partners. These leagues offer kids in underserved communities around the country a chance to play in baseball or softball league with no fees. Every league consists of at least four teams, an eight- to ten-week schedule with play-off games, and a copy of Cal, Sr.'s Guide, a guidebook on rules of the game for coaches and mentors. Each player also receives a uniform and glove.

In 2023, our Badges for Baseball program reached over 30,000 youth across 30 states and D.C. with the help of 1,162 mentors.

Our Healthy Lifestyles program impacted 13,900 youth with the help of 467 mentors in 2023.

Through our I'm GREAT programs, we have impacted nearly 13,000 girls with the help of 484 mentors in nine states.



volunteerism

Tolunteerism and engagement are important parts of our corporate partnerships, which allow us to give back to communities and the vouth-serving organizations we partner with throughout the year. Over the last six years, the Ripken Foundation has worked with national corporations to build, renovate, beautify, and bring joy to underserved communities across the U.S. through local Community Enhancement Projects. With the help of hundreds of employee volunteers, we have impacted over 120,000 people with some of the following communitybased initiatives: constructing and renovating community gardens; outfitting school weight rooms and food pantries; cooking and serving healthy meals; providing sports equipment and sports-themed youth development programming; hosting sports clinics; and more.

With the help of **Group1001**, **Niagara Cares**, and **UnitedHealthcare**, we have been able to enhance fitness, nutrition, and wellness programming at our program sites across the country, while also giving opportunities to volunteer in the communities they work and live.

National Sponsors for Volunteerism & Employee Engagement Projects

GROUP1001

















HISTORICAL IMPACT OF **COMMUNITY ENHANCEMENT PROJECTS**

Over 120,000 students, families, volunteers, teachers, and coaches impacted

Over 6,000 pantry and supply items distributed

Over 1,700 meals and take-home kits distributed to students lacking health and nutrition resources

organizations supported

Over 415,000 square feet of fitness, outdoor, and nutrition spaces renovated or activated



communities served in 2023



NUAL REPORT

The Cal Ripken, Sr. Foundation is dedicated to filling the gaps in service for at-risk youth in underserved communities across the country. Here is a detailed look at the communities we served in 2023 using our social emotional learning, juvenile crime prevention, girls leadership, healthy lifestyle, and youth mentoring programming.

LABAMA

Selma (B)

ARIZONA

Flagstaff (B, HL) Phoenix (C)

ARKANSAS

West Mempis (Y)

CALIFORNIA

Bakersfield (B, G, HL, L) Canyon County (B) Compton (L) Gilroy (G, HL, L) Hawthorne (L) Hollywood (L) Huntington (L) Inglewood Parks (L)

Lamont (B, G, HL, L) Long Beach (L)

Los Angeles (B, L) Lynwood (L)

Morgan Hill (G, HL, L)

San Diego (E)

San Gabriel Valley (L) San Jose (B, G, HL, L)

Santa Ana (B) Venice (L)

COLORADO

Commerce City (B, HL) Denver (B, HL, E) Lakewood (B, HL)

CONNECTICUT

Bridgeport (B, G, HL) Fairfield (B, G, HL) Hartford (B, HL, L, G) Southport (B, G, HL)

DELAWARE

Dagsboro (B) Dover (B) Georgetown (B) Hockessin(B) Laurel (B)

Milford (B) Milsboro (B)

New Castle (B) Newark (B)

Rehoboth Beach (B) Seaford (B)

Wilmington (B)

FLORIDA

Groveland (C) Hallandale Beach (B) Immokalee (B, HL) Miami (E)

Naples (B, HL) Sarasota (B)

Tampa (B) Vero Beach (B) West Palm Beach (B)

GEORGIA

Atlanta (E)

ILLINOIS

Chicago (B, HL)

INDIANA

Fort Wayne (B) Indianapolis (B, G) Jefferson (C)

LOUISIANA

Gonzales (B, L) Lake Charles (E)

MASSACHUSETTS

Holyoke (B, HL) Springfield (B, Y) Westfield (B)

MAINE

Waterville (B, HL)

MARYLAND

Aberdeen (B, HL) Annapolis (B, L) Baltimore (B, G, HL, L, E) Bel Air (B, H) Cambridge (B, HL) Edgewood (B, HL) Ellicott City (E)

Glen Burnie (B, L) Havre de Grace (B, HL)

La Plata (B) Landover (B, HL) Pasadena (B, L)

Salisbury (B) Seat Pleasant (B)

MICHIGAN

Severn (B, L)

Detroit (E) South Haven (B)

MINNESOTA

Minneapolis (B, HL, E)

MISSISSIPPI

Byhalia (C) Hazlehurst (B) Jackson (B)

Jonestown (B) Lexington (B)

Tupelo (B) Yazoo City (B)

MISSOURI

Kansas City (B, C, L)

MONTANA

Browning (B)

NEVADA

Las Vegas (C)

NORTH CAROLINA

Cabarrus County (B) Cary (B, L) Charlotte (B) Concord (B) Durham (B, L) Greensboro (B, G, L) Greenville (B, L, Y) Havelock (B, G, L) Marshville (B)

Raleigh (B, G, HL, L)

Winterville (B, G, L)

Wake Forest (B, G, HL, L)

NEW YORK

Monroe (B)

East Harlem (B, L) South Bronx (B, L)

OHIO

Cincinnati (E) Toledo (B)

OKLAHOMA

Bartlesville (B, HL, L) Oklahoma City (B, L)

OREGON

Portland (B, Y)

PENNSYLVANIA

Columbia (B) Harrisburg (B) Lancaster (B) Reading (E) York (C)

SOUTH CAROLINA

West Columbus (B)

TENNESSEE

Knoxville (B, G, HL)

TEXAS

Arlington (G) Austin (B, C, HL) Corpus Christi (E) Dallas (B, C) Fort Worth (B) Grandfalls (S) Greenwood (S) Houston (B, HL) San Antonio (B, C)

VIRGINIA

Gloucester (B, HL, L) Hampton (B, HL, L) Manassas (B) Mathews (B, HL, L) Newport News (B, HL, L) Petersburg (B) Richmond (B, HL, C) Roanoke (B) Williamsburg (B, HL, L) Yorktown (B, HL, L)

WASHINGTON

Arlington (B, G, HL) Edmonds (B, G, HL) Everett (B, G, HL) Granite Falls (B, G, HL) Inchelium (B, G, HL) Seattle (C) Snohomish (B, G, HL) Wellpinit (B, HL)

WASHINGTON D.C (B)

WISCONSIN

Green Bay (B, E) Kenosha (G, HL) Milwaukee (B, G)



A s the Ripken Foundation continues to see a rise in the number of kids impacted through our signature programs and initiatives, we are so fortunate to partner with amazing companies who assist with the increasing needs across the country.



















































events

CREIGHTON FARMS GOLF CLASSIC

Co-Chairs: Scott Brickman and John Lee

In May, friends of the Foundation came together in Aldie, Virginia to play golf at the beautiful Creighton Farms Golf Course, enjoy dinner with Cal Ripken, Jr., and raise funds to support the Foundation.



(L to R): Scott Brickman, John Lee, and Cal Ripken, Jr.; Devin Pinkston, Richard Moore, Dan Lasik, and Nancy Lasik.





(L to R): Guests at Windy City Golf at Caves; Ron Kaminski, Cal Ripken, Jr., and Calvin Butler.

WINDY CITY GOLF AT CAVES

Co-Chairs: Calvin Butler and Ron Kaminski

The Windy City Golf Classic with Cal Ripken, Jr. was held at Caves Valley Golf Club in Owings Mills, MD. Thanks to Board members Calvin Butler and Ron Kaminski, funds were raised from a day on the greens to support the work of the Foundation.



COLLEGE BASKETBALL TIP-OFF LUNCHEON

Co-Chairs: Terry Arenson, Frank Culotta, Mark Rohde, and Brooke Butler Wagner

n November 1st, we hosted our 11th annual College Basketball Tip-Off event in Baltimore, MD. We welcomed Hall of Fame Coach Roy Williams to Baltimore in addition to the great panelist of coaches: Hall of Fame Coaches Gary Williams and Jay Wright, UMD coach Kevin Willard, Villanova coach Kyle Neptune, and ESPN's Jay Bilas.



 $(L\ to\ R)$: Jay Bilas, Jay Wright, Kevin Willard, Roy Williams, Kyle Neptune, and Gary Williams.



events

ASPIRE GALA

Co-Chairs: Tony Reagins and Dan Towriss

On March 25th, the Cal Ripken, Sr. Foundation was honored to have its friends, sponsors, and honorees come together at the Baltimore Marriott Waterfront Hotel to celebrate the work of the Foundation! We honored Billie Jean King as a tennis champion and social activist who has lived her life according to the principles of equality, empowerment, and access as well as her dedication to helping others and for being a coach in life to so many, both on and off the court.





















Top Row (L to R): Nancy Lieberman, Bill Ripken, Candace Ripken, Dan Towriss, Billie Jean King, Cal Ripken, Tr., Laura Ripken, Tr., Laura Ripken, Tr., Cassidy Towriss; Steve Coan, Sekhar Naik, and Robbie Callaway. Middle Row (L to R): Bill Ripken, Billie Jean King, and Cal Ripken, Tr., Cassidy Towriss; Cal Riken, Tr., Scholar Mariah Rivera, Ellie Ripken, and Bill Ripken. Bottom Row (L to R): Jay Baker, and Regina Schofield; Roger Ralph and Elaine Ralph; Mark McNaughton, Katy Newton, and Marna McNaughton; Lois Cook, Chantae McMillan, Elizabeth Montavon, Bill Shelton, Lindsey McKone, and Kara Winger; Harrold Himmelman, Ryan Ripken, Jamie Sabo, and Rachael Ripken; Norma Salem, Gregg Salem, and Amy Bischoff.

events





 $(L\ to\ R);\ fosh\ Wagner,\ Dan\ Bock,\ Greg\ Bowermaster,\ and\ Andrew\ Burke;\ Brooke\ Butler\ Wagner\ and\ Mike\ Murchie.$

MARK BUTLER MEMORIAL GOLF TOURNAMENT

Co-Chairs: Mark DiSanto, Mike Murchie, and Brooke Butler Wagner

In October, friends of the Foundation came together to play golf at the 2nd biennial Mark Butler Memorial golf Tournament. This tournament took place at the Colonial Golf and Tennis Club in Harrisburg, PA.

SMOKE & BARREL

Co-Chairs: Bradie Barr, Alicia Matthai, and Mark Puente
The Ripken Foundation and Jonathan Ogden
Foundation hosted another Smoke & Barrel event.
Attendees enjoyed bourbon tastings paired with culinary favorites donated by local restaurants.

(L to R): Ryan Weir, Allison Weir, Brian Kowitz, Mary Singer, Amy Kowitz, Michael Singer, Adrianne Carroll, and Chris Carroll.



RIPKENS UNCORKED

Co-Chairs: Honorary Chairs, Hon. Laura Ripken and Cal Ripken, Jr. and Chair, Stacie Wollman

This past September, our friends and sponsors came together to enjoy wine and a selection of culinary favorites in Annapolis on the water of a private residence. We had the pleasure of having a Sports Junkie, John-Paul Flaim, and Baseball radio host and analyst, Ryan Ripken, emcee the evening. All proceeds went to support the work of the Foundation.



(L to R): Tom Fleckenstein, BJ Surhoff, Kristen Fleckenstein, Cal Ripken, Jr., Laura Ripken, Jonathan Ogden, Laura Gill Pastrana, Larry Sheets, Elise Lee, Brady Anderson, Stacie Wollman, and Carrie LeBow.

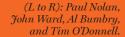


(L to R): Maryland Governor Wes Moore, First Lady Dawn Moore, Lisa Owens, and Michael Owens.

RIPKEN GOLF CLASSIC

Co-Chairs: Frank Kelly III, Paul Nolan, and Tyler Tate

On May 8th, we hosted the 17th annual Ripken Golf Classic at Woodholme Country Club in Pikesville, MD. A fun and beautiful day to benefit programming was more than par for the course.

















board of directors

(L to R): Joe Rossow, Christina Rehkop, Chuck Brady, Carrie LeBow, Irv Bisnov, Brooke Butler Wagner, Spencer Mason, McNaughton, Carl Truscott, Harrold Himmelman, Joe Carrier, Laura Ripken, Mike Murchie, Roger Ralph, Cal Ripken, Jr., Bradie Barr, Warren Bischoff, Stacey Ullrich, Rachael Lighty, Rick Muncrief, Robbie Callaway, and Steve Salem.



Bill Ripken

Vice Chairman, Ripken Foundation Ripken Baseball, Inc.

Harold Himmelman

Board Chairman, Ripken Foundation Beveridge & Diamond. P.C.

Cal Ripken, Jr.

Vice Chairman, Ripken Foundation Ripken Baseball, Inc.

Terry Arenson

Chicago Title Insurance Company/ Fidelity National Title Group

Jay Baker

Kohls Department Stores - Retired

Kenny Baldwin

SpringSpirit Baseball - Retired

Bradie Barr

Transamerica - Retired

Tracee Bentley

Permian Strategic Partnership

Warren Bischoff

RBC Wealth Management

Irv Bisnov

Cal Ripken, Sr. Foundation

Scott Brickman

Long Grove Capital

Calvin Butler

Exelon

Robbie Callaway

FirstPic, Inc.

Joseph Carrier

Franklin Templeton Investments - Retired

Dr. Stephen M. Coan

Ripon College

Frank Culotta

DEX Imaging, Inc.

Alan Fleischman

Laurel Strategies, Inc.

Jim Hall

Ron Kaminski

Quanta Services

Senator Francis X. Kelly, Jr.

Kelly Benefits

Frank Kelly III

Kelly Benefits

Donald H. Kirk, Jr.

Kirk Family Foundation Windsor Electric Co., Inc.

John Lee IV

Rachael Lighty

Amazon HQ2

Mark McNaughton

Village Life, Inc.

The Honorable Mike Moore

Mike Moore Law Firm, LLC

Richard Muncrief

Devon Energy

Mike Murchie

Quandel Enterprises

Paul Nolan

McCormick & Company, Inc.

Melanie O'Brien

Southwest Airlines

Roger Ralph

Tony Reagins

Major League Baseball

J. Sargeant Reynolds, Jr.

Reynolds Development

Alan M. Rifkin, Esq.

Rifkin Weiner Livingston LLC

The Honorable Laura Ripken

Maryland Court of Special Appeals

Lonnie Ritzer, Esq.

The Honorable Regina B. Schofield

Battelle

Dr. Mohan Suntha

University of Maryland Medical System

Jermaine Swafford

Dan Towriss

Group 1001

Carl Truscott

Stacey Ullrich BGE

Brooke Butler Wagner

Mark L. Butler Foundation Playa Bowls

Brian Walter

M&T Bank

Courtney Wardlaw

Exxon Mobil

Marc Weller

Weller Development

Stacie J. Wollman

Law Office of Stacie Wollman

Allen Wright

The Hustings Group



INDEPENDENT AUDITORS' REPORT

To the Board of Directors of the Cal Ripken, Sr. Foundation, Inc.:

Opinion

We have audited the accompanying financial statements of the Cal Ripken, Sr. Foundation, Inc. (the Foundation), which comprise the statements of financial position as of December 31, 2023 and 2022, and the related statements of activities, functional expenses, and cash flows for the years then ended, and the related notes to the financial statements.

In our opinion, the financial statements referred to above present fairly, in all material respects, the financial position of the Foundation as of December 31, 2023 and 2022, and the changes in its net assets and its cash flows for the years then ended in accordance with accounting principles generally accepted in the United States of America.

Basis for Opinion

We conducted our audits in accordance with auditing standards generally accepted in the United States of America. Our responsibilities under those standards are further described in the Auditors' Responsibilities for the Audit of the Financial Statements section of our report. We are required to be independent of the Foundation and to meet our other ethical responsibilities in accordance with the relevant ethical requirements relating to our audits. We believe that the audit evidence we have obtained is sufficient and appropriate to provide a basis for our audit opinion.

Responsibilities of Management for the Financial Statements

Management is responsible for the preparation and fair presentation of the financial statements in accordance with accounting principles generally accepted in the United States of America, and for the design, implementation, and maintenance of internal control relevant to the preparation and fair presentation of financial statements that are free from material misstatement, whether due to fraud or error.

In preparing the financial statements, management is required to evaluate whether there are conditions or events, considered in the aggregate, that raise substantial doubt about the Foundation's ability to continue as a going concern within one year after the date that the financial statements are available to be issued.

Auditors' Responsibilities for the Audit of the Financial Statements

Our objectives are to obtain reasonable assurance about whether the financial statements as a whole are free from material misstatement, whether due to fraud or error, and to issue an auditors' report that includes our opinion. Reasonable assurance is a high level of assurance but is not absolute assurance and therefore is not a guarantee that an audit conducted in accordance with generally accepted auditing standards will always detect a material misstatement when it exists. The risk of not detecting a material misstatement resulting from fraud is higher than for one resulting from error, as fraud may involve collusion, forgery, intentional omissions, misrepresentations, or the override of internal control. Misstatements are considered material if there is a substantial likelihood that, individually or in the aggregate, they would influence the judgment made by a reasonable user based on the financial statements.

In performing an audit in accordance with generally accepted auditing standards, we:

- Exercise professional judgment and maintain professional skepticism throughout the audit.
- Identify and assess the risks of material misstatement of the financial statements, whether due to fraud or error, and design and perform audit procedures responsive to those risks. Such procedures include examining, on a test basis, evidence regarding the amounts and disclosures in the financial statements.
- Obtain an understanding of internal control relevant to the audit in order to design audit procedures that are appropriate in the circumstances, but not for the purpose of expressing an opinion on the effectiveness of the Foundation's internal control. Accordingly, no such opinion is expressed.
- Evaluate the appropriateness of accounting policies used and the reasonableness of significant accounting estimates made by management, as well as evaluate the overall presentation of the financial statements.
- Conclude whether, in our judgment, there are conditions or events, considered in the aggregate, that raise substantial doubt about the Foundation's ability to continue as a going concern for a reasonable period of time.

We are required to communicate with those charged with governance regarding, among other matters, the planned scope and timing of the audit, significant audit findings, and certain internal control related matters that we identified during the audit.

SC4H attest Services, P.C.

August 16, 2024



STATEMENTS OF FINANCIAL POSITION

As of December 31,	2023	2022
Assets		
Cash	\$ 8,584,580	\$ 8,728,123
Investments, at fair value	3,212,289	2,339,037
Grants receivable	1,309,495	717,036
Pledges receivable, net	8,868,425	8,584,728
Accounts receivable	303,416	240,067
Due from affiliates, net	$34,\!455$	33,953
Prepaid expenses and other assets	1,221,097	916,755
Property and equipment, net	1,376,723	1,665,976
Right-of-use asset - operating, net	1,149,612	1,326,211
Right-of-use asset - finance, net	17,407	23,737
Total Assets	\$ 26,077,499	\$ 24,575,623
Liabilities and Net Assets		
Liabilities		
Accounts payable and accrued expenses	\$ 3,470,305	\$ 1,688,039
Deferred revenue and other liabilities	1,005,290	604,236
Lease liability - operating	1,194,661	1,357,605
Lease liability - finance	17,352	23,587
Total Liabilities	5,687,515	3,673,467
Commitments and Contingencies (Note 5)		
Net Assets		
Without donor restrictions - board designated	1,468,590	858,437
Without donor restrictions - undesignated	3,058,241	6,720,611
With donor restrictions	15,863,153	13,323,108
Total Net Assets	20,389,984	20,902,156
Total Liabilities and Net Assets	\$ 26,077,499	\$ 24,575,623

The accompanying notes are an integral part of these financial statements.

The complete financial statement for year ended December 31, 2023 including the notes are available upon request.



STATEMENT OF ACTIVITIES FOR THE YEAR ENDED DECEMBER 21, 2023 (with Comparative Totals for 2022)

	Without Donor	Without Donor With Donor	0000	2022
	Restrictions	Restrictions	2023 Total	Total
Revenues	itesii tettoris	Restrictions	Totat	10000
Federal grants	\$ 2,132,286	\$ -	\$ 2,132,286	\$ 2,398,739
State and other grants	"	188,387	188,387	170,126
Special events, net of direct benefit (\$1,360,230 and \$1,326,888, respectively)	2,388,811	· -	2,388,811	1,765,18
In-kind contributions	1,098,812	_	1,098,812	899,054
Contributions	550,020	27,965,253	28,515,273-	13,040,439
Merchandise sales	· -	<u> </u>	-	345,000
Field rental and other income	218,468	-	218,468	198,099
Investment income (loss), net of management fees	508,880	213,098	721,978	(92,440
Net assets released from restriction	25,826,693	(25,826,693)	-	
Net Revenues	32,723,970	2,540,045	35,264,015	18,724,19
xpenses				
Federal grants	2,132,286	-	2,132,286	2,398,739
State and other grants	3,713,814	-	3,713,814	3,128,910
Youth development parks	19,750,448	_	19,750,448	4,778,18
Management and general	3,501,230	-	3,501,230	2,816,85
Program services	5,301,507	_	5,301,507	3,495,10
Hunger campaign	-	-	-	84,18
Fundraising	1,322,158	-	1,322,158	1,582,35
Interest expense	482	-	482	82'
Bad debt expense	54,262	-	54,262	569,600
Total Expenses	35,776,187	-	35,776,187	18,854,75
Change in Net Assets	(3,052,217)	2,540,045	(512,172)	(130,562
et Assets, beginning of year	7,579,048	13,323,108	20,902,156	21,032,71
let Assets, end of year	\$ 4,526,831	\$ 15,863,153	\$ 20,389,984	\$ 20,902,156

The accompanying notes are an integral part of these financial statements.



STATEMENT OF ACTIVITIES FOR THE YEAR ENDED DECEMBER 21, 2022

	Without Donor Restrictions	With Donor Restrictions	Total
Revenues			
Federal grants	\$ 2,398,739	\$ -	\$ 2,398,739
State and other grants	-	170,126	170,126
Special events, net of direct benefit (\$1,326,888)	1,765,181	-	1,765,181
In-kind contributions	899,054	-	899,054
Contributions	273,495	12,766,944	13,040,439
Merchandise sales	345,000	-	345,000
Field rental income	198,092	-	198,092
Investment income, net of management fees	38,618	(131,058)	(92,440)
Net assets released from restriction	12,649,480	(12,649,480)	
Net Revenues	18,567,659	156,532	18,724,191
Expenses			
Federal grants	2,398,739	-	2,398,739
State and other grants	3,128,910	-	3,128,910
Youth development parks	4,778,180	-	4,778,180
Management and general	2,816,852	-	2,816,852
Program services	3,495,108	-	3,495,108
Hunger campaign	84,185	-	84,185
Fundraising	1,582,352	-	1,582,352
Interest expense	827	-	827
Bad debt expense	-	569,600	569,600
Total Expenses	18,285,153	569,600	18,854,753
Change in Net Assets	282,506	(413,068)	(130,562)
Net Assets, beginning of year	7,296,542	13,736,176	21,032,718
Net Assets, end of year	\$ 7,579,048	\$ 13,323,108	\$ 20,902,156

The accompanying notes are an integral part of these financial statements.



STATEMENTS OF CASH FLOWS

For the Years Ended December 31,	2023	2022
Cash Flows From Operating Activities		
Change in net assets	\$ (512,172)	\$ (130,562)
Adjustments to reconcile change in net assets to net cash flows provided by operating activities:		
Net unrealized (gain) loss on investments	(346,408)	128,290
Depreciation	324,211	351,308
Increase in discount on pledges receivable	93,333	109,883
Amortization of right-of-use assets - operating	176,599	173,081
Amortization of right-of-use assets - finance	6,330	5,942
Provision for uncollectible grant receivable	54,262	569,600
Changes in assets and liabilities:		
Grants receivable	(592,459)	408,452
Pledges receivable	(431,292)	1,265,337
Accounts receivable	(63,349)	470,190
Due from affiliates, net	(502)	(22,098)
Prepaid expenses and other assets	(304,342)	(211,094)
Accounts payable and accrued expenses	1,782,266	(211,094) $(1,694,769)$
Deferred revenue and other liabilities		
	401,054	51,122
Lease liability - operating	(162,944)	(141,687)
Net Cash Provided by Operating Activities	424,587	1,332,995
Cash Flows From Investing Activities		
Acquisition of property and equipments	(34,958)	(76,389)
Net purchases of investments	(526,844)	(855,669)
The parenases of investments	(020)011/	(000,000)
Net Cash Used in Investing Activities	(561,802)	(932,058)
Cash Flows From Financing Activities		
Repayment of lease liabilities - finance	(6,235)	(6,092)
Principal payments on note payable	-	(5,357)
Net Cash Used in Financing Activities	(6,235)	(11,449)
Net Increase (Decrease) in Cash	(143,450)	389,488
Cash, beginning of year	8,728,123	8,338,635
Cash, end of year	\$ 8,584,673	\$ 8,728,123
zusii, che of yeur	Ψ 0,001,070	Ψ 0,720,120
Supplemental Cash Flow Information:	A 400	ф o a=
Cash paid for interest	\$ 482	\$ 827
Supplemental Disclosure of Non-Cash Operating Activities:		
Recognition of right-of-use assets - operating	\$ -	\$ 1,499,292
Recognition of lease liabilities - operating	\$ -	\$ 1,499,292
Supplemental Disclosure of Non-Cash Investing and Financing Activities:		
Recognition of right-of-use assets - finance	\$ -	\$ 29,679
	The accompanying notes are an integ	gral part of these financial statements.

2023 donors

(L to R): Fermaine Swafford, Sarah Swafford, and Robbie Callaway.



Cal Ripken, Sr. Society (\$250,000+)

1 Peter 4:10 Foundation **Devon Energy Corporation**

The Kahlert Foundation

Niagara Cares

Ollie's Bargain Outlet

Parity

Permian Strategic Partnership

Candace & Bill Ripken

Laura & Cal Ripken, Jr.

State of Maryland

State of Maryland Department of **Housing and Community** Development

Tennessee Valley Authority

Dan & Cassidy Towriss Group 1001

Turn 2 Foundation, Inc.

United States Department of Justice, Office of Juvenile Justice & **Delinquency Prevention**

UnitedHealthcare Services, Inc.

Brooke & Joshua Wagner

Worthington Direct

One Anonymous Donor

Hall of Fame Society

(\$100,000-249,999)

Washington/Baltimore High Intensity Drug Trafficking Area Task Force

Chord Energy

FIELDS

Hall Neighborhood House

Kelly Benefits

Lewis Contractors

Major League Baseball

Marathon Oil Corporation

Mark & Marna McNaughton The McNaughton Foundation

Morgan Stanley

The Scotts Company, Inc.

South Baltimore Gateway Partnership

Sphero

Sunderland Foundation

Under Armour

University of Maryland Medical System

The WAY Foundation Inc.

One Anonymous Donor

Platinum Club

(\$50,000-99,999)

Patty & Jay Baker Patty & Jay Baker Foundation

BGE

Louisiana Foundation

Boxlight

Scott Brickman & Family

Dobbs Charitable Foundation

DraftKings Inc.

Elenco Electronics, Inc.

Exelon Corporation

Flogistix, LP

Goldberg Family Foundation, Inc.

Bonnie & Harold Himmelman

J. Babe Stearn Community Center

Kid Spark Education

Cindy & John Lee

Naples Children and Education Foundation

Peloton

Southwest Airlines

Transamerica

The Whiting-Turner Contracting Company

One Anonymous Donor

Gold Club

(\$25,000-49,999)

Amazon

Ardmore Roderick

Battelle

Dana & Irv Bisnov

BSN Sports

Robbie & Sue Callaway

Carrier Family Foundation

Chesapeake Tunnel Joint Venture

ConocoPhillips

Constellation Energy

Encore

JoyLabz

M&T Bank

McCormick & Company, Inc.

Milton Hershey School

MZI Group, Inc.

Ozobot

Mark & Mary Piccirilli FirstPic, Inc.

Repsol Oil & Gas USA, LLC

Mr. & Mrs. Sargeant Reynolds Virginia Sargeant Reynolds **Foundation**

Savvee Consulting, Inc.

ShopRite of Hunterdon County, Inc.

Stewart & Tate, Inc.

Summit Trail Advisors LLC

Taylor Bank

Mr. & Mrs. Pat Tracy

One Anonymous Donor

Silver Club

(\$10,000-24,999)

The Alicia & Yaya Foundation Melissa & Kenneth Baldwin

Baltimore Ravens

Bradie Barr & Tollie Miller

Berkeley Research Group

Bozzuto Development Company

Dr. James Brennan

The Carl M. Freeman Foundation

Chicago Title Insurance Company/ Fidelity National Title Group

Continental Realty Corporation

Cooperstown Distillery

David Mason & Associates

DH Capital, LLC

Eastern Shore of Virginia Community Foundation

First Home Mortgage

Franklin Templeton

Pam & Joseph Geier

Hartman Executive Advisors

HBK Engineering

Infrasource

Kaiser Permanente

Meridith & Ron Kaminski Kaminski Family Impact Fund

Steve Kelly

Ken's Creative Kitchen

Pat & Don Kirk

Kirk Family Foundation Windsor Electric Co. Inc.

Kyle Todd Public Service Foundation

Merritt Construction

The Michelle and Michael Swanenburg Fund

Mid Penn Bank

Murtech

Paul & Janet Nolan

National Center for Missing & **Exploited Children**

Northampton County Education Foundation Inc.

Orrstown Financial Advisors

Mr. & Mrs. Robert Pastrana

Pinnacle Construction Inc. PNC Bank/PNC Foundation

Quanta Services, Inc.

Elaine & Roger Ralph

Randolph D. Rouse Foundation

Alan M. Rifkin, Esq. Rifkin Weiner Livingston LLC

Marlee & Vic Roy

SC&H Group

Sentara Health SeventySix Capital

Squishy Circuits Still Got Game Foundation Universal Media Inc.

Venable LLP

Eileen & Marc Weller Weller Development Partners

Jeffrey Cox & Stacie Wollman

Brian Wentz

Two Anonymous Donors

Bronze Club

(\$5,000-9,999)

Aegis Mobile

The Annette M. and Theodore N. **Lerner Family Foundation**

Booker Enterprise

Bowman Consulting Group, Ltd.

Dr. Larry Bowman

Boyer & Ritter

Betty Butler CBRE Realty

Clearview Group LLC

David and Mikel Blair Family Foundation

Deloitte & Touche LLP

Dickinson Public School District Superintendent

District Photo

DREAM

Enders Insurance

Frank & Kathleen Erickson

Blue Cross and Blue Shield of

Mr. & Mrs. Craig Dobbs The Wm. Craig and Teneen L.

Edgewater Federal Solutions, Inc.

Estelle H. Yates Foundation

ExxonMobil

Groff Tractor & Equipment

Pam & Jim Hall

2023 donors

2023 DONORS

EY Baltimore

Eyre Bus, Tour & Travel

First National Bank Insurance Agency LLC

John Groupe

Haymaker Technologies

Mr. & Mrs. David Hoffberger

J.P. Morgan Charitable Giving Fund

J.W. Didado Electric LLC

Janney Montgomery Scott LLC

JC Porter Construction

John Burns Construction Company

Kevin Harvick Foundation

Kody Holdings LLC

Brian & Amy Kowitz

KPMG LLP

LedgerMark

Andria Lewis

LTS

MacKenzie Commercial Real Estate Services, LLC

John & Carolyn Maroon Maroon PR

Maryland Management Company

McGuire Woods

McNees Wallace & Nurick LLC

Members First Federal Credit Union

Milwaukee Tools

Michael S. Murchie & Alison S.

Browdie

Triple BAR Group

Nelson Mullins

Nemphos Braue

Michael Owen

Perkins Coie

PlaySafe

Mr. & Mrs. Andy Poulos

Premium Distributors of Virginia

Prisma Health

Reedbird Steel, LLC

The Richard Schulze Family

Foundation

Scott Rifkin

Mr. & Mrs. Karl Roes

Rotary of University Place

Truist

UPMC

Inc.

Union Pacific

Foundation

Foundation

United Way of the

Virginia Peninsula

W. R. & Norma Ramsey

Wilsbach Distributors,

One Anonymous Donor

Smartlink Group

Stagefront

Terrapin

Copper Club

(\$1,000-4,999)

16W Marketing, LLC

186 Advertising

AAMC

AbsoluteCare Medical Center &

Pharmacy

AC Beverage, Inc.

Vivian Acevedo

Advanced Productions

Mark Alarie

Allianz Life

Rebecca Altman

Stacey & Ivo Alviani

Andrew D. Gilchrist Family

Charitable

Arthur Law Group, LLC

Black Bear Sports Group

Blackbyrd LLC

Neill Blue

The Brent Group at RBC

Brown Advisory

Ervin Cash

Charles & Pastrana Sons, Inc.

Charles Schwab

Chesapeake Corporate Advisors, LLC

Citizens Bank

Cohen & Greene, P.A.

Community Foundation for Greater

Richmond

Cornerstone Advisory

Scott Cowperthwaite

Frank Culotta

Fran Czajka

Diamondback Energy, Inc. Digney York Associates, LLC Dry85

Eastern Excavating & Grading Inc.

Hal Erskine

Everglaze Coatings

Finegan Funeral Home, Inc.

Rosalie Finegan

Kristin & Tom Fleckenstein

Frost & Associates

G&G Outfitters

Janelle Gardner

Pete Gartlan

GE Tignall & Co. Inc.

Tim George

Dr. & Mrs. George Grace

Harvest Investment Consultants

Health Resource Advisors

Tracy & James Hoehn

The Hoffberger Insurance Agency

Carolyn Houck

Howell Township Police Athletic

League

Indy Public Safety

Janus Henderson

Jimmy's Famous Seafood

Daryl Jones

Chris Keany David Kelly

Erika Key

Kian GATX Corporation

Kidspark Education

Daniel Lasik

Lauer Philanthropic Foundation

Leadership Through Athletics, Inc.

Leading Authorities, Inc.

LEARN Behavioral

Lisa & Ralph Lingis

Dave Logan

Loyola University

Luminis Health

Mace's Lane Community Center

MaxSent

Mr. & Mrs. Robert McGee

Miller Brothers Chevrolet-Cadillac Inc.

Multi-Specialty Health Care

National Lumber George Nemphos

Newell Brands Distribution

Kevin & DJ Plank

Andrew Pollak
Potter Burnett Law

Prince George's County Police Athletic

League

Jonas Purisch

R.J. Bentley's, Inc.

Raffaniello & Associates, LLC

Henrik Rasmussen

RCM&D, Inc.

Terry & Rhonda Redmon

Richline Group, Inc.

Lonnie Ritzer & Allyn Feinstein

Anita Rosnick

Suzanne & Mark Rowan

Marshall Rutland

Safety Padding, Inc. Saint Agnes Healthcare

Jon Schwartz

Sandy Scott

Shapiro Sher Guinot & Sandler

SkyBOX, Inc. James Slevin

Smoothie King Thomas Smyth Michael Spiegel Edward St. John

Statewide Septic Tank Service, Inc.

Sunset Bible Church

Timothy Tehan

Mr. & Mrs. Carl Truscott

UMBC

United Way of Virginia's Eastern

Shore

University of Maryland Foundation

USI Insurance Services

Villanova University Athletic Department

The Walker Hall Firlie and GPS

Groups of RBC Wealth Management



(L to R): Fergie Jenkins and Regina Schofield.

CAL RIPKEN, SR. FOUNDATION 2023 ANNUAL REPORT



27



There are many ways you can help the Cal Ripken, Sr. Foundation. Your financial support will allow us to continue to offer important programs for underserved youth.

Donate Online

It's easy! Make a tax-deductible donation online at www.ripkenfoundation.org.

Match your gift

Contact your company's human resources department to find out if your employer matches charitable donation to double your investment.

Event Sponsorship

Sponsor one of our many special events throughout the year.

Gifts of Stock

If you use publicly traded stocks, bonds, or mutual fund shares to make your gift, you will receive an additional tax benefit: the IRS allows you to make your transfer to the Cal Ripken, Sr. Foundation without recognizing capital gains on the appreciation. You can make a larger donation than you could make with cash and receive a larger tax deduction.

Planned Giving

Regardless of your age or the size of your estate, there are many vehicles that allow you to balance your own income needs, the needs of your family, and your philanthropic interests.

Follow Us on Social Media

Support the Ripken Foundation by starting a fundraiser on your Facebook page for your birthday or other important milestone.

You can also contact Elise Lee at elee@ripkenfoundation.org about gift opportunities. Thank you!

